TECHNICAL DATA SHEFT



CO₂ and temperature transmitter **COT 212-R**

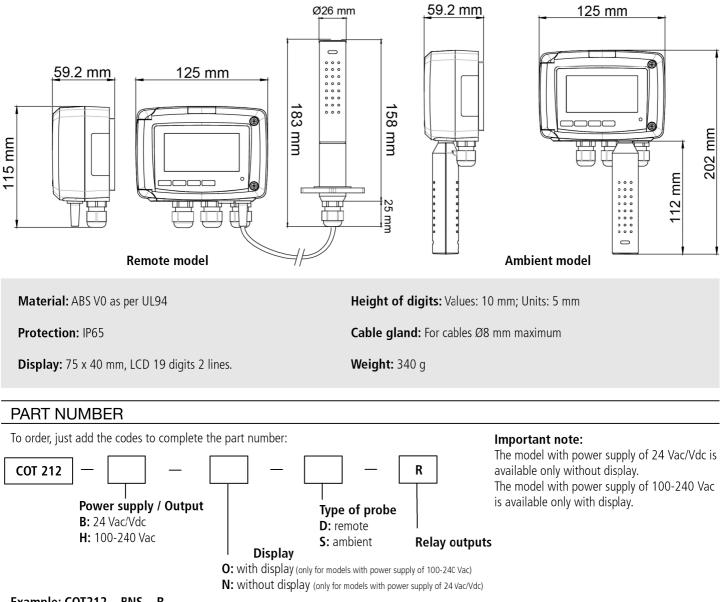
KEY POINTS

- Configurable ranges from 0 to 5000 ppm* and from 0 to 50°C
- Two 4-wire analogue output 0-5/10 V or 0/4-20 mA
- Power supply 24 Vdc/Vac or 100-240 Vac
- Trend indicator
- ABS V0 IP65 housing, with or without display
- "1/4 turn" system mounting with wall-mount plate
- 2 relay outputs

*Other measuring range available on request: 0-20 000 ppm

FEATURES OF THE HOUSING





Example: COT212 - BNS - R

Temperature and CO₂ transmitter, 24 Vac/Vdc power supply, without display, with ambient probe and relay outputs



TECHNICAL FEATURES IN TEMPERATURE

Measuring range	From 0 to +50°C
Unit of measurement	°C / °F
Accuracy*	±0.3°C
Response time	$T_{_{90}} = 0.9$ second for $V_{_{air}} = 1$ m/s
Resolution	0.1°C
Type of sensor	NTC
Type of fluid	Air and neutral gases

TECHNICAL FEATURES IN CO₂

Measuring range	From 0 to +5000 ppm Other available range: from 0 to 20 000 ppm
Unit of measurement	ppm
Accuracy*	From 0 to 5000 ppm: $\pm 3\%$ of the measured value ± 50 ppm From 0 to 20 000 ppm: $\pm 5\%$ of the measured value ± 100 ppm
Response time	T63 = 35 s
Resolution	1 ppm
Type of sensor	Infrared sensor
Type of fluid	Air and neutral gases

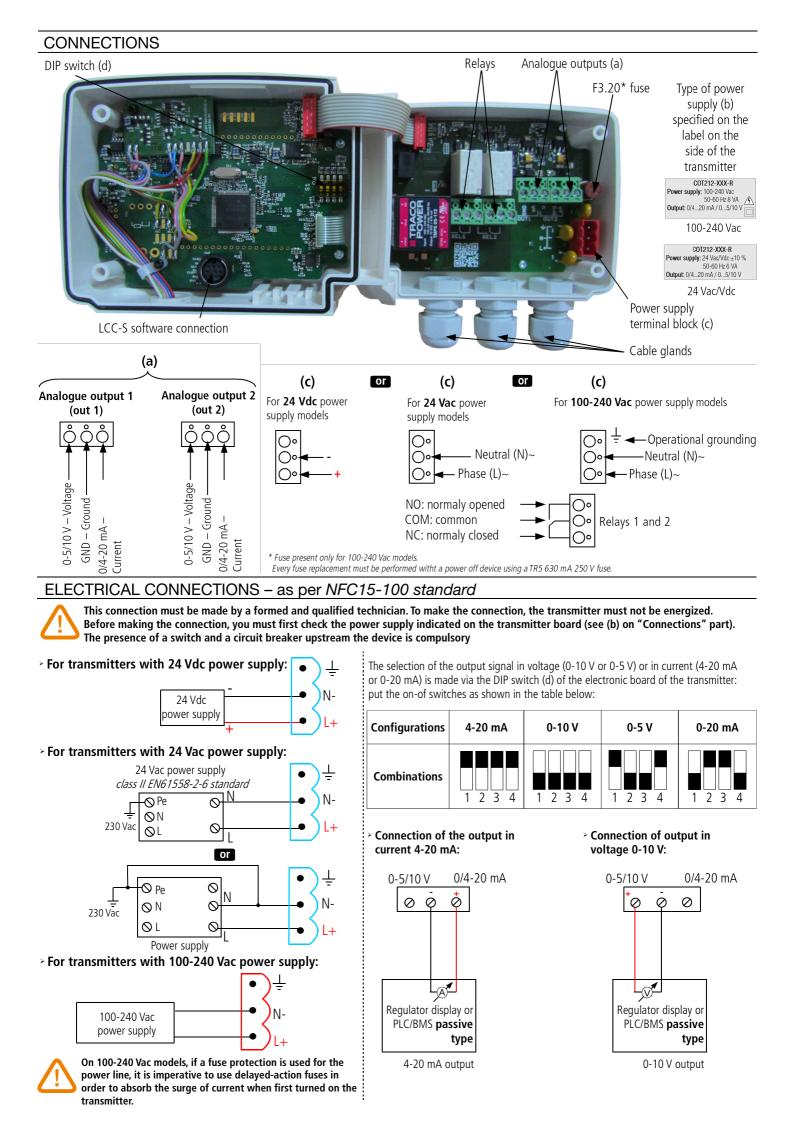
*All the accuracies indicated in this technical datasheet were stated in laboratory conditions, and can be guaranteed for measurements carried out in the same conditions, or carried out with calibration compensation.

TECHNICAL FEATURES OF THE PROBES

 Ambient probe 	
Size	Length: 112 mm; diameter: 26 mm
Material	Polycarbonate
 Remote probe 	
Size	Length: 158 mm (without cable gland), 183 mm (with cable gland); Diameter: 26 mm
Material	Polycarbonate
Cable	Length: 2 m; diameter: 4.8 mm

TECHNICAL SPECIFICATIONS

Power supply	24 Vac / Vdc ±10% 100-240 Vac, 50-60 Hz Warning: risk of electric shock
Output	2 x 4-20 mA or 2 x 0-20 mA or 2 x 0-5 V or 2 x 0-10 V (4 wires) Common mode voltage <30Vac Maximum load: 500 Ohms (0/4-20 mA) / Minimum load: 1 K Ohms (0-5/10 V)
Relay outputs	2 changeover relays 3 A / 230 V
Galvanic isolation	Inputs and outputs (100-240 Vac models) Device fully protected by DOUBLE ISOLATION or REINFORCED ISOLATION Outputs (24 Vac/Vdc model)
Consumption	COT212-B: 6 VA COT212-H: 8 VA
European directives	2014/30/EU EMC; 2014/35/EU Low Voltage; 2011/65/EU RoHS II; 2012/19/EU WEEE
Electrical connection	Screw terminal block for cable 2.5 mm ² Carried out according to the code of good practice
PC communication	USB-Mini Din cable
Environment	Air and neutral gases
Type of fluid	Air and neutral gases
Conditions of use (°C/%RH/m)	From -10 to +50°C. In non-condensing condition. From 0 to 2000 m.
Storage temperature	From -10 to +70°C
Security	Protection class II; Pollution degree 2; Overvoltage category 2 (OVCII)



CONFIGURATION OF THE TRANSMITTERS

It is possible on the class 210 to configure all the parameters of the transmitter : units, measuring ranges, outputs, channels, calculation functions, etc, via different methods:

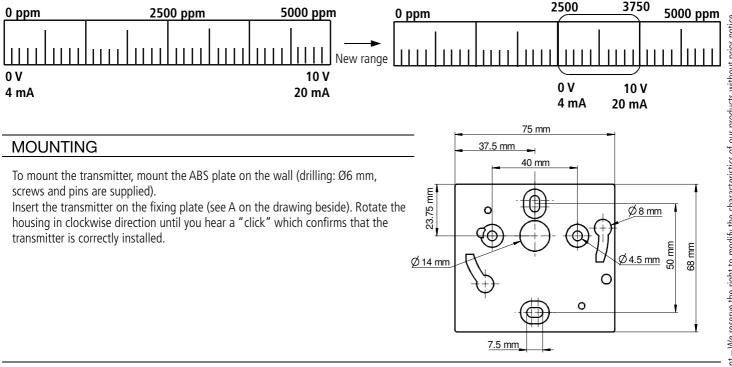
- Keypad for models with display: a code-locking system allows to secure the installation (See class 210 transmitters user manual).
- Software (optional) on all models. Simple user-friendly configuration. See LCC-S user manual.

Configurable analogue output:

It is possible to configure your own intermediary ranges in CO, and in temperature.

Caution: the minimum difference between the high range and the low range is 20.

Configure the range according to your needs: outputs are automatically adjusted to the new measuring range



CALIBRATION

Outputs diagnostic: With this function, you can check with a multimeter (or on a regulator / display, or a PLC / BMS) if the transmitter outputs work properly. The transmitter generates a voltage of 0 V, 5 V and 10 V or a current of 4 mA, 12 mA and 20 mA.

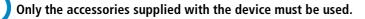
Certificate: Class 210 transmitters are supplied with adjusting certificates. Calibration certificates are available as an option.

MAINTENANCE

Please avoid any aggressive solvent. Please protect the transmitter and its probes from any cleaning product containing formalin, that may be used for cleaning rooms or ducts.

OPTIONS AND ACCESSORIES

- LCC-S: configuration software with USB cable
- Calibration certificate



PRECAUTIONS FOR USE

Please always use the device in accordance with its intended use and within parameters described in the technical features in order not to compromise the protection ensured by the device.

Once returned to KIMO, required waste collection will be assured in the respect of the environment in accordance with European guidelines relating to WEEE.



9001

Export Department Tel.: +33 (0)1 60 06 69 25 Fax: +33 (0)1 60 06 69 29 Email: export@kimo.fr

Distributed by:

www.kimo.fr