

Technical Data Sheet

Pressure / Temperature / Humidity / Air Velocity / Airflow / Sound level

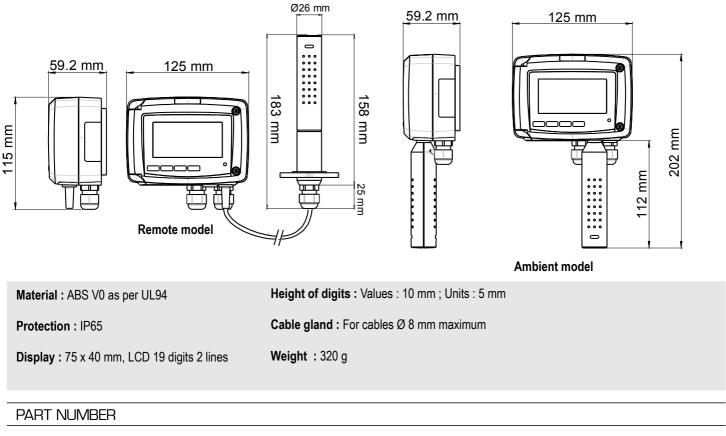
CO and temperature transmitter COT 210



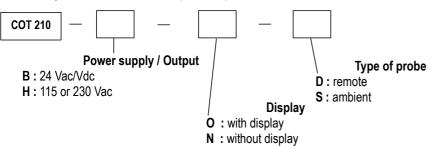
KEY POINTS

- Configurable ranges from 0 to 500 ppm and from 0 to 50 °C
- 4 wires analogue output 0-5/10 V or 0/4-20 mA
- Power supply 24 Vdc/Vac or 115/230 Vac
- Trend indicator
- ABS V0 IP65 housing, with or without display
- "1/4 turn" system mounting with wall-mount plate

FEATURES OF THE HOUSING



To order, just add the codes to complete the part number :



Example : COT210 - BOS

Temperature and CO transmitter, power supply 24 Vac/Vdc, with display and ambient probe

TECHNICAL FEATURES IN TEMPERATURE

| Measuring range | From 0 to +50 °C | | | |
|---------------------|---|--|--|--|
| Unit of measurement | °C / °F | | | |
| Accuracy* | ±0.3°C | | | |
| Response time | $T_{_{90}}$ = 0.9 second for $V_{_{air}}$ = 1 m/s | | | |
| Resolution | 0.1 °C | | | |
| Type of sensor | NTC | | | |
| Type of fluid | Air and neutral gases | | | |

| TECHNICAL FEATURES IN CO | | | |
|--------------------------|------------------------------------|--|--|
| Measuring range | From 0 to +500 ppm | | |
| Unit of measurement | ppm | | |
| Accuracy* | ±3 ppm or 3% of the measured value | | |
| Response time | T63 = 35 s | | |
| Resolution | 0.1 ppm | | |
| Type of sensor | Electrochemical sensor | | |
| Type of fluid | Air and neutral gases | | |

**All the accuracies indicated in this technical datasheet were stated in laboratory conditions, and can be guaranteed for measurements carried out in the same conditions, or carried out with calibration compensation.


TECHNICAL FEATURES OF THE PROBES

| Ambient probe | |
|-----------------------------------|--|
| Size | Length : 112 mm ; Diameter : 26 mm |
| Material | polycarbonate |
| Remote probe | |
| Size | Length : 158 mm (without cable gland), 183 mm (with cable gland) mm ; Diameter : 26 mm |
| Material | polycarbonate |
| Cable | Length : 2 m ; diameter : 4.2 mm |
| | |

TECHNICAL SPECIFICATIONS

| Power supply | 24 Vac / Vdc ±10 % 115 Vac or 230 Vac ±10 %, 50-60 Hz | | | |
|------------------------------------|--|--|--|--|
| Sortie | 2 x 4-20 mA ou 2 x 0-20 mA or 2 x 0-5 V or 2 x 0-10 V (4 wires) Maximum load : 500 Ohms (0/4-20 mA) Minimum load : 1 K Ohms (0-5/10 V) | | | |
| Galvanic isolation | Inputs and outputs (115 Vac/230 Vac models) Outputs (24 Vac/Vdc model) | | | |
| Consumption | 5 VA | | | |
| Electromagnetical compatibility | EN61326 | | | |
| Electrical connection | Screw terminal block for cable 2.5 mm ² | | | |
| PC communication | Kimo USB-Mini Din cable | | | |
| Environment | Air and neutral gases | | | |
| Type of fluid | Air and neutral gases | | | |
| Operating temperature | From 0 to +50 °C | | | |
| Storage temperature | From -10 to +70 °C | | | |

CONNECTIONS





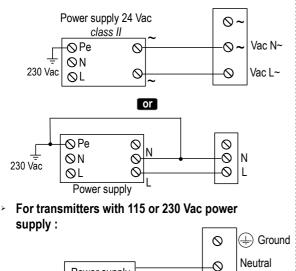
Phase

Ô

> For transmitters with 24 Vac power supply :

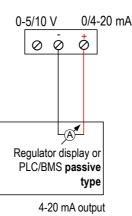
Power supply

115 / 230 Vac

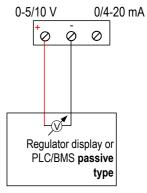


| Configurations | 4-20 mA | 0-10 V | 0-5 V | 0-20 mA |
|----------------|---------|---------|-------|---------|
| Combinations | | 1 2 3 4 | | 1 2 3 4 |

Connection of the output in current 4-20 mA :



Connection of output in voltage 0-10 V :



CONFIGURATION OF THE TRANSMITTERS

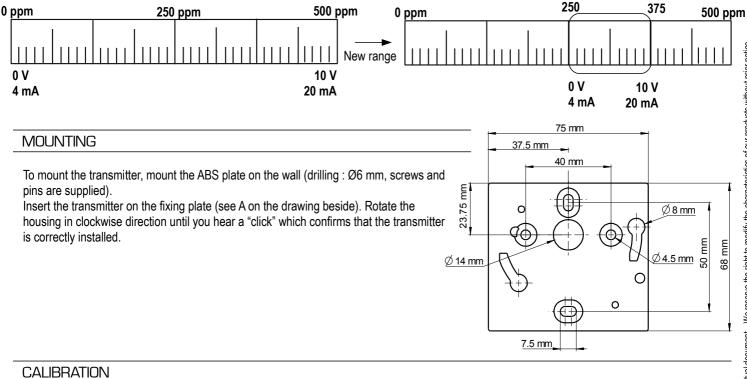
It is possible on the class 210 to configure all the parameters of the transmitter : units, measuring ranges, outputs, channels, calculation functions, etc, via different methods :

- Keypad for models with display : a code-locking system allows to secure the installation (See class 210 user manual).
- Software (optional) on all models. Simple user-friendly configuration. See LCC-SD user manual.

Configurable analogue output :

It is possible to configure your own intermediary ranges in CO and in temperature. *Caution : the minimum difference between the high range and the low range is 20.*

Configure the range according to your needs : outputs are automatically adjusted to the new measuring range



Outputs diagnostic : With this function, you can check with a multimeter (or on a regulator / display, or a PLC / BMS) if the transmitter outputs work properly. The transmitter generates a voltage of 0 V, 5 V and 10 V or a current of 4 mA, 12 mA and 20 mA

Certificate : Class 210 transmitters are supplied with adjusting certificates. Calibration certificates are available as an option.

MAINTENANCE

Please avoid any aggressive solvent. Please protect the transmitter and its probes from any cleaning product containing formalin, that may be used for cleaning rooms or ducts.

OPTIONS AND ACCESSORIES

- LCC-S : configuration software with USB cable
- Calibration certificate



www.kimo.fr

EXPORT DEPARTMENT Tel : + 33. 1. 60. 06. 69. 25 - Fax : + 33. 1. 60. 06. 69. 29 e-mail : export@kimo.fr Distributed by :