

Technical Data Sheet

Pressure / Temperature / Humidity / Air Velocity / Airflow / Sound level

Air quality

KEY POINTS

- Easy to use
- hold-min-max Function
- Selection of unitsAdjustable backlight

TECHNICAL FEATURES

| Measuring elements | CO ₂ : infrared sensor Temperature : NTC | | |
|-----------------------|---|--|--|
| Display | 4 lines, LCD technology. Sizes 50 x 36 mm 2 lines of 5 digits with 7 segments (value) 2 lines of 5 digits with 16 segments (unit) | | |
| Cable | Retractable, length. 0.45 m, extension : 2.4 m | | |
| Housing | ABS, protection IP54 | | |
| Keypad | 5 keys | | |
| Conformity | Directives CEM 2004/108/CE and NF EN 61010-1 | | |
| Power supply | 4 batteries AAA LR03 1.5 V | | |
| Battery life | 20 hours | | |
| Ambience | Neutral gas | | |
| Operating temperature | From 0 to +50 °C | | |
| Storage temperature | From -20 to +80 °C | | |
| Auto shut-off | Adjustable from 0 to 120 min | | |
| Weight | 340 g | | |

SPECIFICATIONS

| Measuring units | Measuring range | Accuracy ¹ | Resolution | |
|-----------------|---------------------|--|------------|--|
| CO ₂ | | | | |
| ppm | From 0 to 5000 ppm | ±3 % of reading ±50 ppm | 1 ppm | |
| Temperature | | | | |
| °C, °F | From - 20 to +80 °C | $\pm 0.4\%$ of reading $\pm 0.3^\circ\text{C}$ | 0.1°C | |



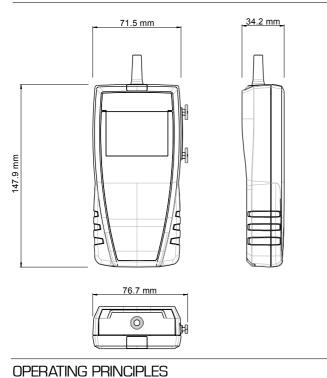
CE

FUNCTIONS

- Selection of temperature units
- Hold function
- Display of minimum and maximum values
- Configurable Auto shut-off
- Backlight

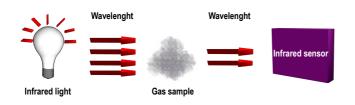
¹All the accuracies indicated in this technical datasheet were stated in laboratory conditions, and can be guaranteed for measurements carried out in the same conditions, or carried out with calibration compensation ¹In accordance with NFX 15-113 and the Hylometers 2000/2001 charter, I'EMG calculated with a coverage factor of 2 is ±2,68 % HR between 15 and 25°C on the measuring range from 3 % to 98 %. The sensor drift is less than 1 % HR/an.

DIMENSIONS



Non dispersive infrared absorbance

All the gases absorbs the light at a specific wavelength, a part of the light emitted by the infrared source is absorbed by the gas sample. The quantity of light read by the infrared sensor is inversely proportional to the CO₂ concentration.



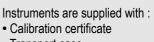
Thermometer : CTN Probe

Negative temperature coefficient probes are thermistors with a resistance that decreases with temperature according to the equation below:.

$$\mathsf{R}_{(T)} = \mathsf{R}_{(T0)} \mathsf{e}^{-\frac{\alpha}{100} \times (\mathsf{T}_0 + 273.15)^2 \times (\frac{1}{\mathsf{T} + 273.5} - \frac{1}{\mathsf{T}_0 + 273.5}))$$

RT= resistance sensor value at temperature T R(T₀)= resistance sensor value at reference temperature T₀ T and T₀ in °C α and T₀ sensor specific constants

SUPPLIED WITH



Transport case



ACCESSORIES



MAINTENANCE

We carry out calibration, adjustment and maintenance of your instruments to guarantee a constant level of quality of your measurements. As part of Quality Assurance Standards, we recommend you to carry a yearly checking.

GUARANTEE

Instruments have 1-year guarantee for any manufacturing defect (return to our After-Sales Service required for appraisal).



www.kimo.fr

EXPORT DEPARTMENT Tel : + 33. 1. 60. 06. 69. 25 - Fax : + 33. 1. 60. 06. 69. 29 e-mail : export@kimo.fr Distributed by :