

Technical Data Sheet

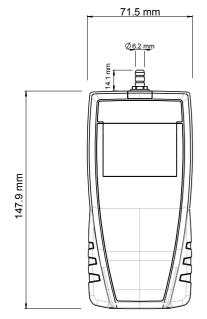
Pressure / Temperature / Humidity / Air Velocity / Airflow / Sound level

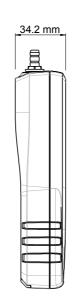
Atmospheric pressure MP 55

KEY POINTS

- Easy to use
- HOLD function
- Built-in probe
- Autozero : 20 minutes

FEATURES OF THE HOUSING





Material : ABS

Protection : IP54

Display : 1 line LCD 1 x 5 digits Size : 50 x 20 mm

Height of digits : Values : 9.2 mm Units : 4.7 mm

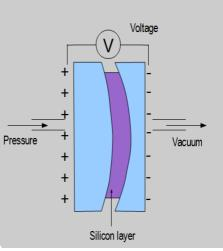
Weight: 200 g (with batteries)



OPERATING PRINCIPLES

Piezoresistive sensor

The pressure deforms the silicon layer. This layer deformation generates a voltage at its terminates. This voltage is proportional to the pressure which is applied.



TECHNICAL FEATURES

Parameter	MP55
Measuring units	mbar, mmHg, hPa
Measuring range	From 700 to 1100 mbar
Accuracy*	±2 mbar
Resolution	0.1 mbar / 0.1 mmHg / 0.1 hPa
Response time	T63 < 10 s
Connector	Barbed connectors, Ø6.2 mm made of nickelled brass
Operating temperature	From 0 to +50 °C
Storage temperature	From -20 to +80 °C
Measuring element	Piezoresistive sensor
Power supply	4 batteries AAA LR03 1.5 V
Battery life	180 hours
Conformity	Directives CEM 2004/108/CE and NF EN 61010-1

SUPPLIED WITH

Instruments s are supplied with an adjustment certificate, a soft case and 2 x 1 m of silicone tube.

ACCESSORIES

- Adjustment certificate
- Soft case
- Magnetic protective housing

MAINTENANCE

We carry out calibration, adjustment and maintenance of your instruments to guarantee a constant level of quality of your measurements. As part of Quality Assurance Standards, we recommend you to carry out a yearly checking.

GUARANTEE

Instruments have 1-year guarantee for any manufacturing defect (return to our After-Sales Service required for appraisal).

USE OF THE INSTRUMENT

Take a measurement

- Switch on the instrument by pressing on « On/Off/Hold ». The instrument displays its name « MP55 », then an autozero is carried out. At the end of the autozero, the measured value displays.
- Press briefly and successively on « Select » to change the unit. Available units for MP55 are: mbar, mmHg et hPa.

Make a manual autozero

During measurement:

- Remove pressure tubes.
- Pressing longer on « Select ». Instrument make an autozero then returns to the measurement display.

Hold the measurement

During measurement:

- Press briefly on « On/Off/Hold » to hold measurement.
- « Hold » appears on the screen and the measurement is fixed.
- Press again briefly on « On/Off/Hold » to exit the Hold function.

How to change batteries

- Remove the front part at the back of the instrument.
- Replace used batteries by new batteries AAA LR03 1.5 V.
- Replace the front.

Auto shut-off : the instrument switches off if not used during 20 minutes.

Once returned to KIMO, required waste collection will be assured in the respect of the environment in accordance to 2002/96/CE guidelines relating to WEEE.

www.kimo.fr

ac ISO 9001

EXPORT DEPARTMENT Tel: + 33. 1. 60. 06. 69. 25 - Fax: + 33. 1. 60. 06. 69. 29 e-mail : export@kimo.fr

« Select » key « On/Off/Hold » key







