

VT 210

26.1

29.7

Technical Data Sheet

Pressure / Temperature / Humidity / Air Velocity / Airflow / Sound level

Thermo-hygrometer-anemometer

New CE

KEY POINTS

- Measurement of temperature, hygrometry and air velocity (depending on models)
 Modules interchangeables
- Up to 6 mesurements simultaneously
 Device/probe wireless communication

CONNECTIONS

Interchangeable measurement modules

1 device = several possible ranges and parameters

Wireless connection

Device/probe wireless connection



Wireless and wired probes automatically recognized

REFERENCES

VT 210



Only portable instrument



VT210 + SH100 probe (Ø100 mm vane probe of air velocity, airflow and temperature) VT210 + SHT100 probe (Ø100 mm telescopic vane probe of air velocity, airflow and temperature)



VT210 + SMT 900 probe (telescopic multifunction probe of air velocity, relative humidity and temperature)

VT 210 P / VT 210 TP



VT210 + SH14 probe (Ø14 mm vane probe of air velocity, airflow and temperature) VT210 + SHT14 probe (Ø14 mm telescopic vane probe of air velocity, airflow and temperature)



VT210 + SH70 probe (Ø70 mm vane probe of air velocity, airflow and temperature) VT210 + SHT70 probe (Ø70 mm telescopic vane probe of air velocity, airflow and temperature)

VT 210 F / VT 210 TF



VT210 + SH70 probe (Ø70 mm vane probe of air velocity, airflow and temperature) VT210 + SH70 probe (Ø70 mm talegoapia

VT210 + SFC900 probe (telescopic multifonction probe of air velocity, airflow and temperature)

The new probes use a mini-DIN cable unique and pluggable that fits on every probes. This cable is supplied with each instrument.

The instruments are supplied in a transport case with a calibration certificate, a charger and a USB cable.



SPECIFICATIONS OF THE PROBES

Probes	Units	Measuring ranges	Accuracies*	Resolutions
Hot wire probe SFC 300 / SFC 900	Air velocity : m/s, fpm, km/h	From 0.15 to 1 m/s From 0.15 to 3 m/s From 3.1 to 30 m/s	± 2% of reading ± 0.03 m/s*** ± 3% of reading ± 0.03 m/s ± 3% of reading ± 0.1 m/s	0.01 m/s 0.01 m/s 0.1 m/s
	Airflow : m³/h, cfm, l/s, m³/s	From 0 to 99999 m ³ /h	$\pm 3\%$ of reading or $\pm 0.03^* area surface (cm^2)$	1 m³/h
	Temperature : °C, °F	From -20 to +80°C	±0.3% of reading ±0.25°C	0.1 °C
Ø14 vane probe SH 14 / SHT 14	Air velocity : m/s, fpm, km/h	From 0 to 3 m/s From 3.1 to 25 m/s	From 0.8 to 3 m/s : ±3% of reading ±0.1m/s From 3.1 to 25 m/s : ±1% of reading ±0.3 m/s	0.1 m/s
	Airflow : m³/h, cfm, I/s, m³/s	From 0 to 99999 m ³ /h	$\pm 3\%$ of reading or $\pm 0.03^*$ area surface (cm ²)	1 m³/h
	Temperature : °C, °F	From -20 to +80°C	±0.4% of reading ±0.3°C	0.1 °C
Ø70 vane probe SH 70 / SHT 70	Air velocity : m/s, fpm, km/h	From -5 to 3 m/s From 3.1 to 35 m/s	From 0.4 to 3 m/s : \pm 3% of reading \pm 0.1m/s From 3.1 to 35 m/s : \pm 1% of reading \pm 0.3 m/s	0.1 m/s
	Airflow : m³/h, cfm, I/s, m³/s	From 0 to 99999 m ³ /h	±3% of reading or ±0.03*area surface (cm ²)	1 m³/h
	Temperature : °C, °F	From -20 to +80°C	±0.4% of reading ±0.3°C	0.1 °C
Ø100 vane probe SH 100 / SHT 100	Air velocity : m/s, fpm, km/h	From -5 to 3 m/s From 3.1 to 35 m/s	From 0.3 to 3 m/s : \pm 3% of reading \pm 0.1m/s From 3.1 to 35 m/s : \pm 1% of reading \pm 0.3 m/s	0.01 m/s 0.1 m/d
	Airflow : m³/h, cfm, I/s, m³/s	From 0 to 99999 m ³ /h	$\pm 3\%$ of reading or $\pm 0.03^*$ area surface (cm ²)	1 m³/h
	Temperature : °C, °F	From -20 to +80°C	±0.4% of reading ±0.3°C	0.1 °C
Multifonction probe SMT 900	Air velocity : m/s, fpm, km/h	From 0.15 to 3 m/s From 3.1 to 30 m/s	± 3% of reading ± 0.03 m/s ± 3% of reading ± 0.1 m/s	0.01 m/s 0.1 m/s
	Relative humidity : %RH	From 5 to 95%HR	Accuracy** (Repeatability, linearity, Hysteresis) : ±1.8%RH (from 15°C to 25°C) Factory calibration uncertainty: ±0.88 %RH Temperature dependence : ±0.04 x (T-20) %RH (if T<15°C or T>25°C)	0.1%RH
	Temperature : °C, °F	From -20 to +80°C	±0.3% de la lecture ±0.25°C	0.1 °C

*All accuracies indicated in this document were stated in laboratory conditions and can be guaranteed for measurements carried out in the same conditions, or carried out with calibration compensation. **As per NFX 15-113 standard and the charter 2000/2001 Hygrometers, GAL (Guaranteed Accuracy Limit) which has been calculated with a coverage factor value of 2 is ±2,88%RH between 18 and 28°C on the measuring range from 5 to 95%RH. Sensor drift is less than 1%RH/year. ***Ajustage et étalonnage spécifiques en option

VT210 instruments have the following functions for the measurement of temperature, hygrometry and air velocity :

CLIMATIC CONDITIONS MODULE :

- · Selection of units
- Hold, min. and max. values

HYGROMETRY/TEMPERATURE PROBE :

- Audible alarm (two higher thresholds)
- Selection of units
- Hold, min. and max. values
- Stockage
- Impression

THERMO-ANEMOMETER :

- · Calculation of airflow in ducts and with cones
- Selection of the section of the duct
- Automatic average
- Point/point average
- Automatic point/point average
- Integrated Pt100 temperature
- · Hold, min. and max. values, standard deviation
- K2 factor

TECHNICAL SPECOFOCATIONS OF THE VT 210

Connections	2 mini-DIN connections SMART-2014 probes and 1 micro-USB port for charging and PC connection					
Power supply	Lithium-Ion battery					
Autonomy	44 hwith hot wire probe / 65 h with thermocouple module					
Memory capacity	Up to 1000 dataset of 20 000 points					
Operating temperature	From 0 to +50 °C					
Storage temperature	From -20 to +80 °C					
Auto shut-off	Adjustable from 15 to 120 minutes or Off					
Weight	485 g					
Operating environment	Neutral gas					
Conformity	EMC 2004/108/CE and EN 61010-1 directives					
Languages	French, English, Dutch, German, Italian, Portuguese, Swedish, Norwegian, Finn, Danish, Chinese, Japanese					

AVAILABLE PROBES AND MODULES (OPTIONAL)



Cônes de débit Measuring range from 10 to 1200 m³/h depending on modele



Ø100 mm vane probe** Measuring ranges from -5 à 35 m/s, from 0 to 99999 m3/h and from -20 to +80 °C



Hygrometry probe* Measuring ranges from 3 to 98%RH, from -50 to +100 °Ctd and -20 to +80°C



Optical tachometry probe (STA) Measuring range from 0 to 60 000 tr/min



4 thermocouple channels module (M4TC) Measuring range from -200 to +1760 °C (selon thermocouple)



Climatic conditions module (MCC) Measuring ranges from 0 to +50°C, from 800 to 1100 hPa and from 5 to 95%RH



Wireless Ø70 mm vane probe** Measuring ranges from -5 to 35 m/s, from 0 to 99999 m3/h and from -20 to +80 °C



Hygrometry probe* Measuring ranges from 3 to 98%HR, from -50 to +100 °Ctd and from -40 to +180°C



Contact tachometry probe (STA) Measuring range from 0 to 20 000 tr/min

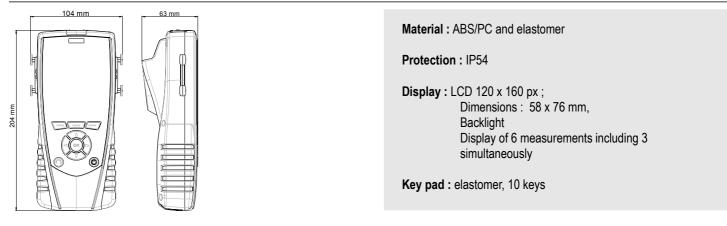
Large choice of temperature probes (see related datasheet) : ambient / contact / penetration / immersion...



DELIVERY KITS AND OPTIONS

Description	VT 210	VT 210 H	VT 210 TH	VT 210 L	VT 210 TL	VT 210 P	VT 210 TP	VT 210 F	VT 210 TF	VT 210 M
Hot wire probe (SFC 300)	0	0	0	0	0	0	0	\checkmark	0	0
Telescopic hot wire probe (SFC 900)	0	0	0	0	0	0	0	0	\checkmark	0
Ø14 mm vane probe (SH 14)	0	0	0	0	0	\checkmark	0	0	0	0
Ø14 mm telescopic vane probe (SHT 14)	0	0	0	0	0	0	\checkmark	0	0	0
Ø70 mm vane probe (SH 70)	0	\checkmark	0	0	0	0	0	0	0	0
Ø70 mm telescopic vane probe (SHT 70)	0	0	\checkmark	0	0	0	0	0	0	0
Ø70 mm wireless vane probe (SHF 70)	0	0	0	0	0	0	0	0	0	0
Ø100 mm vane probe (SH 100)	0	0	0	\checkmark	0	0	0	0	0	0
Ø100 mm telescopic wireless vane probe (SHT 100)	0	0	0	0	\checkmark	0	0	0	0	0
Ø100 mm wireless vane probe (SHF 100)	0	0	0	0	0	0	0	0	0	0
Multifonction probe (SMT 900)	0	0	0	0	0	0	0	0	0	\checkmark
ABS hygrometry probe (SHR 110)	0	0	0	0	0	0	0	0	0	0
Wireless ABS hygrometry probe (SHRF 110)	0	0	0	0	0	0	0	0	0	0
Stainless steel hygrometry probe (SHR 300)	0	0	0	0	0	0	0	0	0	0
Wireless stainless steel hygrometry probe (SHRF 300)	0	0	0	0	0	0	0	0	0	0
Tachometry probe (STA)	0	0	0	0	0	0	0	0	0	0
Thermocouple K, J , T and S probe	0	0	0	0	0	0	0	0	0	0
Pt100 SMART-2014 probe	0	0	0	0	0	0	0	0	0	0
Wireless Pt100 probe	0	0	0	0	0	0	0	0	0	0
4 thermocouple channels module (M4TC)	0	0	0	0	0	0	0	0	0	0
Climatic conditions module (MCC)	0	0	0	0	0	0	0	0	0	0
Calibration certificate	0	\checkmark								
Transport case	\checkmark									
Additional battery	0	0	0	0	0	\checkmark	\checkmark	\checkmark	\checkmark	\checkmark

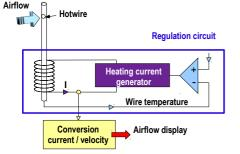
FEATURES OF THE HOUSING



OPERATING PRINCIPLE

Hotwire anemometer


A wire is continuously heated at a superior temperature than ambient and continuously cooled by airflow. Constant temperature is maintained by a regulation circuit. The heating current is proportional to the airflow velocity.



Thermometer : Pt100 probe

Pt100 is a resistance with a positive temperature coefficient which varies according to the temperature. The higher the temperature is, the more the value of the resistance increases. ie : for 0°C \approx 100 Ω - for 100°C \approx 138,5 Ω .

ACCESSORIES



MAINTENANCE

We carry out calibration, adjustment and maintenance of your devices to guarantee a constant level of quality of your measurements. As part of Quality Assurance Standards, we recommend you to carry a yearly checking.

WARRANTY PERIOD

Devices have 1-year guarantee for any manufacturing defect (return to our After-Sales Service required for appraisal).



EXPORT DEPARTMENT Tel: + 33. 1. 60. 06. 69. 25 - Fax: + 33. 1. 60. 06. 69. 29 e-mail: export@kimo.fr

www.kimo.fr

Distributed by :