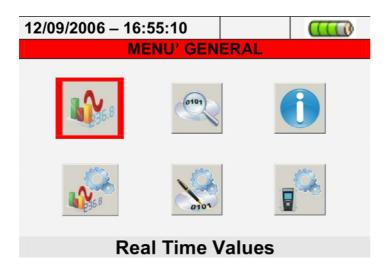
Pag 1 of 10

**Professional Power Quality Analyzers in compliance to EN50160** 

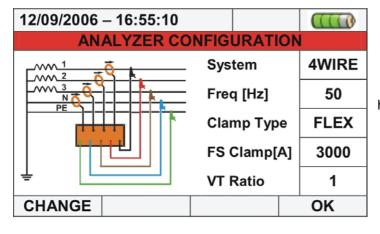
## 1. PQA82X INNOVATIVE FEATURES



A wide (320x240pxls) graphical color TFT display with "touch screen" to surf the internal functions by using the supplied pointer pen




User friendly icon type interface



A synoptic connection scheme on the display helps the user while connecting the instrument to the installation under test

Pag 2 of 10

**Professional Power Quality Analyzers in compliance to EN50160** 



The "Vectorial Diagram" shows the mutual phase angles between voltages and currents vectors



The internal memory (15Mbytes) can be expanded by using the compact flash cards. The instrument has also an USB type A socket to drive USB peripherics like pen drives

#### **MENU GENERAL**



Real Time Values icon permits to open the screens of real time values of each measured parameters



Recording Results icon permits the access to all saved recordings and the erasable of internal memory it's possible



**Meter Information** icon permits the access to a section dedicated to general information of meter



Analyzer Settings icon permits to define the simple and advanced configurations relative to the connection of meter to the installation By pressing **HELP** key on the keyboard an help on line appears on the display to support the user

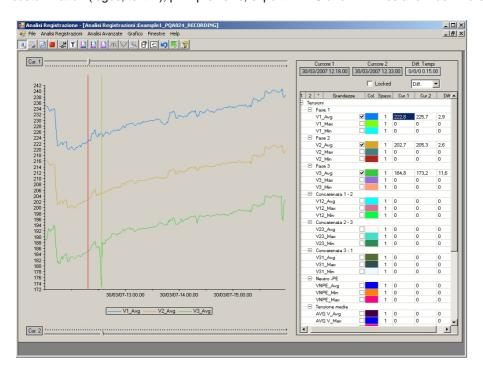
Rel. 1.05 - 17/10/08

Pag 3 of 10

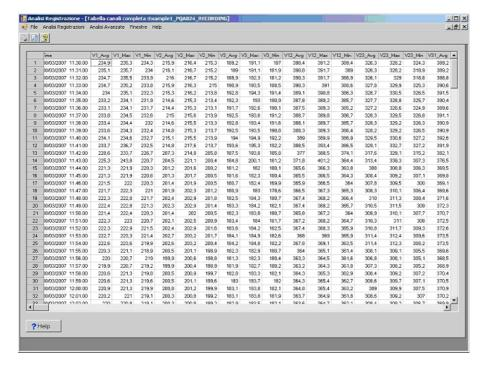
Professional Power Quality Analyzers in compliance to EN50160

### 2. TOPVIEW SOFTWARE FEATURES

The professional **TOPVIEW** software, available for **Windows® 98/ME/2000/NT/XP/Vista** platforms, supplied with PQA82x meters, permits the numerical/graphic view of all recorder data, print report creation with customers customization (logos, text...), print previews, export in XLS and PDF files and much more.



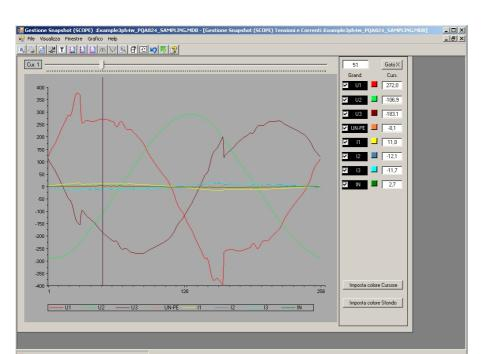
Graphic view window of recorded data with tree selection type structure



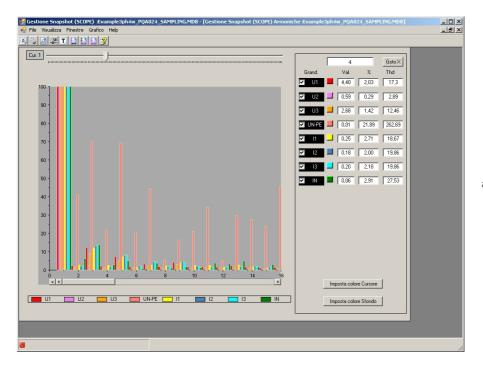
Numerical view window of all recorded data divided by integrated period

Pag 4 of 10

### **Professional Power Quality Analyzers in compliance to EN50160**



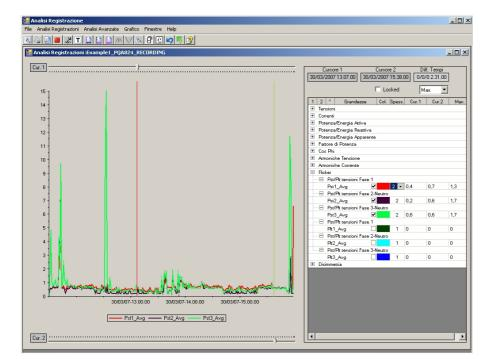
Real time Waveform screen of each parameters



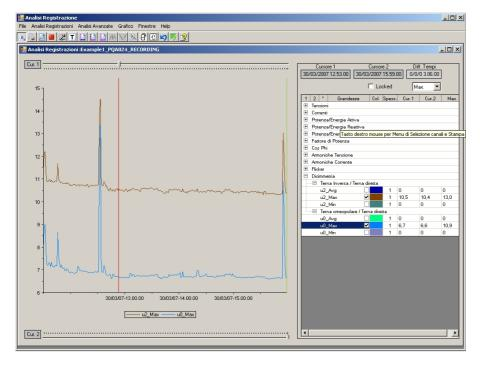
Histogram screen of harmonic analysis of voltage and currents up to 49° order

Pag 5 of 10

### **Professional Power Quality Analyzers in compliance to EN50160**



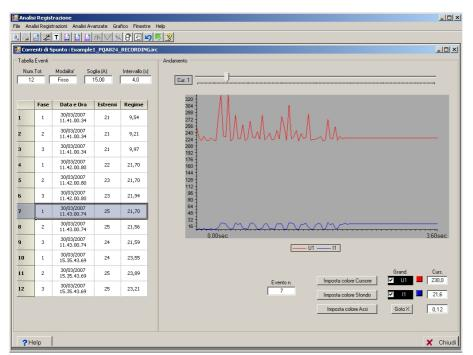
Numerical/graphical screen of voltage Flicker



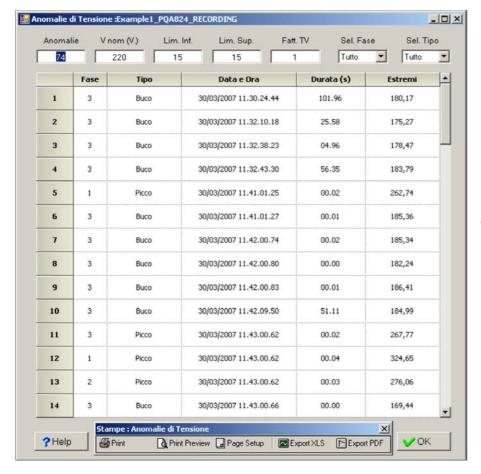
Numerical/graphical screen of voltage unbalance

Pag 6 of 10

#### **Professional Power Quality Analyzers in compliance to EN50160**



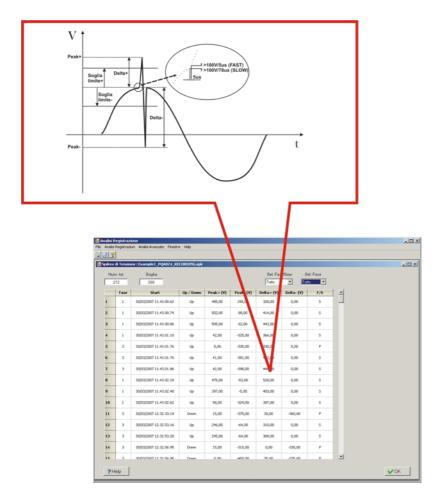
Numerical/graphical analysis rush current events with 10ms resolution



Numerical screen of voltage anomalies (sags, swells) events with 10ms resolution. Directly export operation both in XLS and PDF format files

Pag 7 of 10

**Professional Power Quality Analyzers in compliance to EN50160** 



Numerical analysis of voltage spikes events with 5μs resolution (PQA824 only)

# 3. MODELS AND FEATURES

Measurements	PQA823	PQA824
Phase-Phase, Phase-Neutral, Phase-Ground AC TRMS voltages	✓	✓
DC voltages	✓	✓
Phases and neutral AC TRMS currents	✓	✓
DC currents	✓	✓
Power factor	✓	✓
Active, reactive and apparent powers and energies	✓	✓
DC power	✓	✓
Voltage harmonics up to the 49 <sup>th</sup> order	✓	✓
Current harmonics up to the 49 <sup>th</sup> order	✓	✓
Voltage anomalies (sags, swells) with 10ms resolution	✓	✓
Flicker in compliance to EN50160	✓	✓
Voltage unbalance in compliance to EN50160	✓	✓
Inrush currents	✓	✓
Voltage spikes and fast transients (5μs resolution)		✓



Rel. 1.05 - 17/10/08

Pag 8 of 10

Professional Power Quality Analyzers in compliance to EN50160

### 4. ELECTRICAL SPECIFICATIONS

Accuracy is indicated as  $\pm$  (% readings + no. of digits) at 23°C  $\pm$  5°C, con relative humidity <60%HR

TRMS AC/DC phase - neutral / phase - ground voltage, single / three phase systems				
Range (V)	Crest factor	Resolution (V)	Accuracy	Input impedance
2.0 ÷ 600.0	≤ 2	0.1	± (0.5% rdg + 2 dgt)	10M $\Omega$

The meter could be connected to external VTs with selectable ratio from 1 to 3000

TRMS AC/DC phase - phase voltage, three phase systems				
Range (V)	Crest factor	Resolution (V)	Accuracy	Input impedance
2.0 ÷ 1000.0	≤ 2	0.1	± (0.5% rdg + 2 dgt)	10MΩ

The meter could be connected to external VTs with selectable ratio from 1 to 3000

Phase - neutral voltage anomalies, single / three phase systems				
Range (V)	Voltage resolution (V)	Voltage accuracy	Time resolution (ms)	Time accuracy
2.0 ÷ 600.0	0.2	$\pm$ (1.0% rdg + 2 dgt)	10	± 10ms

Maximum crest factor: 2

The meter could be connected to external VTs with selectable ratio from 1 to 3000

The voltage threshold can be set from  $\pm 1$  to  $\pm 30\%$ 

	Phase - phase voltage anomalies, three phase systems				
	Range (V)	Voltage resolution (V)	Voltage accuracy	Time resolution (ms)	Time accuracy
•	2.0 ÷ 1000.0	0.2	± (1.0% rdg + 2 dgt)	10	± 10ms

Maximum crest factor: 2

The meter could be connected to external VTs with selectable ratio from 1 to 3000

The voltage threshold can be set from  $\pm 1$  to  $\pm 30\%$ 

Voltage spikes – Phase-Ground Voltage single / three phase systems (only PQA824)				
Range (V)	Voltage resolution (V)	Voltage accuracy	Time accuracy (50Hz)	Detection time (50Hz)
-1000 ÷ -100 100 ÷ 1000	1	±(2.0%rdg+60V)	± 10ms	78μs – 2.5ms (SLOW)
-6000 ÷ -100 100 ÷ 6000	15	±(10%rdg+100V)	± TOMS	20μs - 160μs (FAST)

Detection threshold selectable from 100V to 5000V

Max number of detectable events: 20000

DC/AC TRMS current with standard STD transducer clamp					
Range (mV)	Crest factor	Resolution (mV)	Accuracy (*)	Input impedance	Overload protection
0.0 ÷ 1000.0	≤ 3	0.1	± (0.5%rdg + 0.06%FS)	510kΩ	5V

(\*) Accuracy of the transducer excluded; FS = Full Scale clamp; current values <0.1%FC are zeroed

TRMS AC current with flex FlexINT transducer – 300A full scale					
Range (A)	Crest factor	Resolution (A)	Accuracy (*)	Input impedance	Overload protection
0.0 ÷ 49.9 50.0 ÷ 300.0	≤ 3	0.1	± (0.5%rdg+ 0.24%FS) ± (0.5% rdg + 0.06%FS)	510kΩ	5V

(\*) Accuracy of the transducer excluded; FS = Full Scale clamp; current values <1A are zeroed

TRMS AC current with flex FlexINT transducer – 3000A full scale					
Range (A)	Crest factor	Resolution (A)	Accuracy (*)	Input impedance	Overload protection
0.0 ÷ 3000.0	≤ 3	0.1	$\pm$ (0.5% rdg + 0.06%FS)	510kΩ	5V

(\*) Accuracy of the transducer excluded; FS = Full Scale clamp; current values <5A are zeroed

HT ITALIA srl Via della Boaria 40 - 48018 Faenza (RA)- Italy Tel: +39-0546-621002 - Fax: +39-0546-621144 email: export@htitalia.it - web: http://www.htitalia.com



Rel. 1.05 – 17/10/08

Pag 9 of 10

Professional Power Quality Analyzers in compliance to EN50160

Inrush current					
Range	Voltage resolution(V)	Voltage accuracy	Time resolution (50Hz)	Time accuracy (50Hz)	
Depending on type of clamp	Depending on type of clamp	±(1.0%rdg+0.4%FS)	10ms	±10ms	

Max crest factor = 3; Max number of detectable events: 1000

Frequency (voltmetric and amperometric inputs)			
Range (Hz)	Resolution (Hz)	Accuracy	
42.5 ÷ 69.0	0.1	± (0.2% rdg + 1dgt)	

Voltage and current harmonics				
Range (Hz)	Resolution (*)	Accuracy		
DC ÷ 25 <sup>th</sup>				
$26^{th} \div 33^{rd}$	0.1V / 0.1A	± (5%rdg + 5dgt)		
34 <sup>th</sup> ÷ 49 <sup>th</sup>		. 5		

<sup>(\*)</sup> Add to the error of correspondent TRMS parameters

Power – Single phase and three phase systems (@cosφ>0.5, Vmis>60V)					
Parameter [W, VAR, VA]	FS clamp	Range [W, VAR, VA]	Accuracy	Resolution [W, VAR, VA]	
Active Power Reactive Power Apparent Power	FS ≤ 1A	0.0 - 999.9	± (1.0%rdg + 6dgt)	0.1	
		1.000 – 9.999k		0.001k	
	1A< FS ≤ 10A	0.000 - 9.999k		0.001k	
		10.00 – 99.99k		0.01k	
	10A< FS ≤ 100A	0.00 – 99.99k		0.01k	
		100.0 – 999.9k		0.1k	
	100A< FS ≤ 3000A	0.0 – 999.9k		0.1k	
		1.000 - 9.999M		0.001M	

FS = full scale clamp; Vmis = voltage reference for power measurement

Energy – Single phase and three phase systems (@ cosφ>0.5, Vmis>60V)					
Parameter [Wh, VARh, VAh]	FS clamp	Range [Wh, VARh, VAh]	Accuracy	Resolution [Wh, VARh, VAh]	
Active Energy Reactive Energy Apparent Energy	FS ≤ 1A	0.0 - 999.9	± (1.0%rgd + 6dgt)	0.1	
		1.000 – 9.999k		0.001k	
	1A< FS ≤ 10A	0.000 - 9.999k		0.001k	
		10.00 – 99.99k		0.01k	
	10A< FS ≤ 100A	0.00 - 99.99k		0.01k	
		100.0 – 999.9k		0.1k	
	100A< FS ≤ 3000A	0.0 – 999.9k		0.1k	
		1.000 - 9.999M		0.001M	

FS = full scale clamp; Vmis = voltage reference for power measurement

Power factor (cosφ)					
Range	Resolution	Accuracy			
0.20 ÷ 0.50		1.0			
0.50 ÷ 0.80	0.01	0.7			
0.80 ÷ 1.00		0.6			

Flicker Pst1', Pst, PLt					
Range	Resolution	Accuracy			
0.0 ÷ 10.0	0.1	Compliance to EN50160			

HT ITALIA srl Via della Boaria 40 - 48018 Faenza (RA)- Italy Tel: +39-0546-621002 - Fax: +39-0546-621144 email: export@htitalia.it - web: http://www.htitalia.com



Rel. 1.05 - 17/10/08

Pag 10 of 10

**Professional Power Quality Analyzers in compliance to EN50160** 

## 5. GENERAL SPECIFICATIONS

**DISPLAY:** 

Features: graphic TFT with backlight, ¼ VGA (320 x 240)

Touch screen: present
Colours: 65536
Contrast: adjustable

**POWER SUPPLY:** 

Internal power supply: Li-ION, 3.7V rechargeable battery

Battery life: > 3 hours
External power supplier: AC/DC adapter

Auto power off: after 5 minutes without using the instrument (no external power)

**MEMORY AND PC INTERFACE** 

Every parameter could be stored into the memory, the instrument saves the MIN, AVG and MAX value of the parameters each integration period which could be: 1, 2, 5, 10, 30 seconds, 1, 2, 5, 10, 15, 30, 60 minutes

Maximum parameters to be stored: 251

Memory: > 3 months @ 251 parameters and integration period = 15 min

Internal memory:

External memory:

External memory:

USB pen drive

compact flash card

Operative system:

Windows CE

PC communication port: USB

The instrument could store **SIMULTANEOUSLY** the following parameters:

voltages, currents, power factors, powers, energies, etc.

ingoing and outgoing power
 voltage and current harmonics

voltage anomalies - flicker

voltage unbalance
 voltage spikes (PQA824 only)

**MECHANICAL FEATURES** 

Dimensions: 235 (W) x 165 (L) x 75 (D) mm

Weight (batteries included): 1.0 kg IP degree: 1P50

**ENVIRONMENTAL CONDITIONS:** 

Reference temperature:  $23^{\circ}\text{C} \pm 5^{\circ}\text{C}$  Working temperature:  $0^{\circ} \div 40^{\circ}\text{C}$  Working humidity: < 80% UR Storage temperature (batt. not included):  $-10 \div 60^{\circ}\text{C}$  < 80% UR

**GENERAL REFERENCE STANDARDS:** 

Safety: IEC / EN61010-1

Insulation: class 2 (double insulation)

Pollution degree:

Overvoltage category: CAT IV 600V to ground, max 1000V between inputs

Use: max altitude 2000m Power Quality: IEC / EN50160

Quality of electrical power: IEC / EN61000-4-30 class B

Flicker: IEC / EN61000-4-15, IEC / EN50160 Unbalance: IEC / EN61000-4-7, IEC / EN50160

This instrument complies with the requirements of the European Low Voltage Directives 2006/95/EEC (LVD) and EMC 2004/108/EEC

Tel: +39-0546-621002 - Fax: +39-0546-621144 email: export@htitalia.it - web: http://www.htitalia.com